

## Game Overview

In this addictive and easy-to-learn puzzle game, your goal is to fit a set of interlocking tiles perfectly into a specific area. This game has been specially designed for you to play solo or against friends. It's playable anywhere, and with its unique selfcontained design, it's always ready to go!

Whether you're a player just starting out or you are an Ubongo puzzle master, you can play anytime at any of the four difficulty levels, which steadily increase from green to yellow to orange to red.

> Take the challenge and master all the levels!

#### Components

- 1 Plastic Case
- 20 Puzzle cards with 200 puzzles
- 15 Plastic tiles
  - 1 Rulebook with solutions

## Storage

This rulebook should be stored in the bottom of the upper tray.



Store all of the tiles in the drawer underneath.

Place the 20 puzzle cards on top.



### Preparation

Place the plastic case on a **flat** surface in front of you. The game contains everything you need to play.

Your goal is to **solve all the puzzles** — from 1 to 200. You can take as much time as you like — e.g., one puzzle a day, one difficulty level every weekend — play it as often as you want!

Note: Unlike other versions of Ubongo, this version is not played with a timer or as a race against other players.

## Gameplay

Open the lid and remove the stack of puzzle cards from the case.

Check that the **first card (1a)** is on the top of the stack. If it is not, place it on top. Then put the stack back into the case and close the transparent lid.

Look at the **tiles** printed next to level 1 on the card. Find these tiles in the **drawer**, remove them, and close the drawer. Now you have to cover the white **placement** area exactly with the **three specified tiles**. This means that the surface must be **completely** covered. You may rotate and flip the tiles to do so. Nothing may extend outside of the placement area along any of the sides.

> Note: Some puzzles have areas inside the placement area that you are **not** allowed to fill!

Once you have completed the puzzle, you have **mastered** the level. **Good job!** 

- Put the tiles that you used back in the drawer.
- Now it's time to solve the **next level**. Take the corresponding tiles and continue playing.
- Once you have completed **all the levels on the a-side** of puzzle card 1, turn the puzzle card over and continue playing on the **b-side**.
- As soon as you have completed the **b-side of** card 1, place card 2 on top of the pile with the a-side facing up and continue.
- If you get stuck on a level, you can **skip that level** and always try again later.
- In future games, don't start with card 1a on top of the stack. Instead place the card on top that shows the next level you have yet to solve!

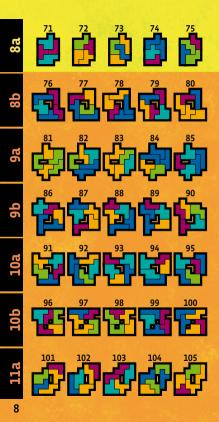
# End of Game

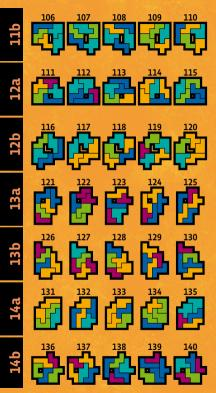
If you managed to solve all **200 levels**, you have successfully completed the game. **Congratulations**, you are an Ubongo puzzle master!

If you need a little help you can find all the **solutions** on the following pages.

SOLUTIONS							
la	Ġ		Ľ	Ġ	Ĺ		
lЬ	<b>f</b>		¢	ģ			
2a	•	12	13 	<sup>14</sup>	15 		
2b		17	18	19 <b>1</b> 9			
3a	21	22	23	24	25		
Зb	26	27	28	29	30		
<mark>ه</mark> 4a	31 ••••	32 •••••	33	<sup>34</sup>	35		

4b	36 <b>1</b> <b>1</b> <b>1</b> <b>1</b> <b>1</b>	37	<sup>38</sup>	<sup>39</sup>	
5a	41	42	43		45
5b	46	47	48	49	50
6a	51	52	53		55
6b	56	57	58	59	
7a		62		64	65 <b>65</b>
7b	66 <b>1</b>	67 <b>1</b>		69	70







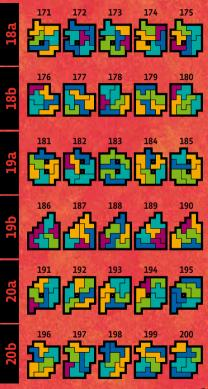












The Author: Grzegorz Rejchtman, born in 1970 in Poland, lives in Monaco. A computer science and economics graduate, he prefers games that are quick to learn and offer a lot of fun and togetherness. Having published many games in Scandinavia and worldwide, the Ubongo series' games are among his most successful, winning several awards.

#### Grzegorz Rejchtman and Kosmos would like to thank all of the play-testers and people who reviewed the game rules.

Illustration: Bernd Wagenfeld, Karl Homes, Nicolas Neubauer Graphic Design: Sensit Communication; sensit.de 3D: Andreas Resch Editing: Michael Sieber-Baskal English Editing: Ed Gartin, Ted McGuire

© 2021 Franckh-Kosmos Verlags-GmbH & Co. KG Pfizerstraße 5-7 D-70184 Stuttgart Tel.: +49 711 2191-0 info@kosmos.de kosmos.de

PRINTED IN GERMANY

© 2021 Thames & Kosmos, LLC, Providence, RI, USA Thames & Kosmos® is a registered trademark of Thames & Kosmos, LLC. All rights reserved.

Distributed in North America by Thames & Kosmos, LLC. Providence, RI 02903. Phone: 800-587-2872 Web: thamesandkosmos.com

Distributed in United Kingdom by Thames & Kosmos UK LP. Cranbrook, Kent **TN17 3HE.** Phone: 01580 713000 Web: thamesandkosmos.co.uk

696178-02-030221